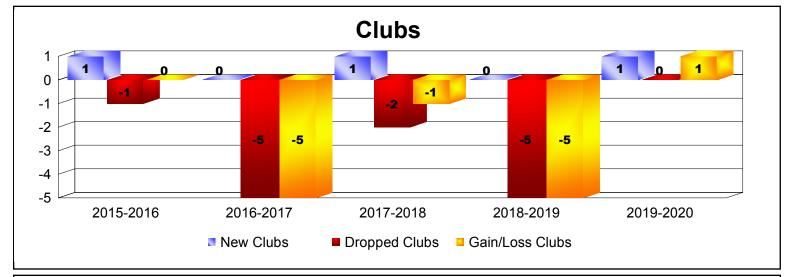
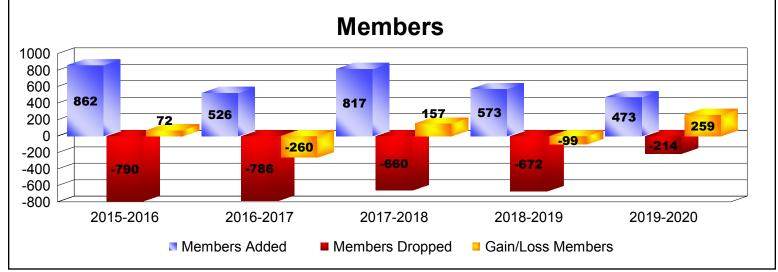
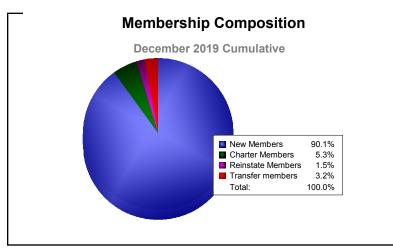
District 335 B

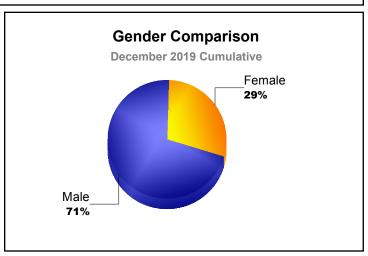
As of December 2019 Cumulative

Year	New Clubs	Dropped Clubs	Gain/ Loss Clubs	New Members	Charter Members	Reinstate Members	Transfer Members	Total Member Added	Total Members Dropped	Gain/ Loss Members
2015-2016	1	-1	0	805	31	7	19	862	-790	72
2016-2017	0	-5	-5	480	0	20	26	526	-786	-260
2017-2018	1	-2	-1	739	30	14	34	817	-660	157
2018-2019	0	-5	-5	556	0	8	9	573	-672	-99
2019-2020	1	0	1	426	25	7	15	473	-214	259
Average	1	-3	-2	601	17	11	21	650	-624	26









MBR0065 Page 1 of 1 1/6/2020 4:33:27AM